

## PFI MEGA LIFE EQUITY FUND

Bloomberg Link: https://www.bloomberg.com/quote/MPLEQID:IJ

### **Investment Objectives**

Obtain long-term investment growth with controlled risk through investment in equity securities that have strong fundamentals and the potential for stable net profit growth.

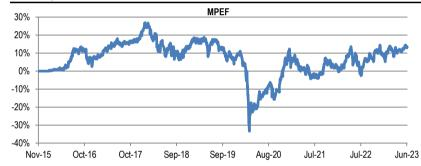
## About PFI Mega Life

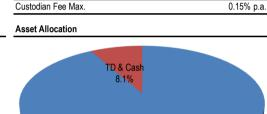
Established in 2011, PT PFI Mega Life Insurance is a newly structured joint venture life insurance company which combines the global expertise of Prudential Financial Inc with the local market network of CT Corpora. PFI Mega Life offers an array of life insurance products which cater to a wide range of customers, from large entities to individuals.

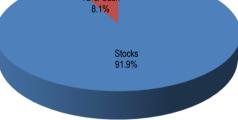
### Equities Top Holdings in Portfolio (Alphabetical Order)

No	Name	Sector	Related Party
1	Astra International Tbk	Industrial	No
2	Bank Central Asia Tbk	Financials	No
3	Bank Mandiri ( Persero ) Tbk	Financials	No
4	Bank Rakyat Indonesia (Persero) Tbk	Financials	No
5	Indofood CBP Sukses Makmur Tbk	Consumer Non-Cyclicals	No
6	Kalbe Farma Tbk	Health Care	No
7	Mayora Indah Tbk	Consumer Non-Cyclicals	No
8	Mitra Adiperkasa Tbk	Consumer Cyclicals	No
9	Mitra Keluarga Karyasehat Tbk	Health Care	No
10	Telkom Indonesia (Persero) Tbk	Infrastructure	No

#### Since Inception Performance







### Investment Risks

- Risk of deteriorating economic and political conditions. Risk of dissolution and liquidation. - Risk of decrease in investment value. - Risk of liquidity

Unit Link Monthly Performance For The Last 12 Months

Period	Jul-22	Aug-22	Sep-22	Oct-22	Nov-22	Dec-22	Jan-23	Feb-23	Mar-23	Apr-23	May-23	Jun-23
Return	-0.26%	4.09%	0.68%	4.04%	1.82%	-3.89%	0.84%	1.39%	0.19%	0.32%	-0.03%	1.22%

### Unit Link Annual Performance For The Last 5 Years

Period	FY 2018	FY 2019	FY 2020	FY 2021	FY 2022
Return	-6.89%	-3.65%	-5.09%	-1.84%	7.30%

### **Historical Performance**

	1 Month	3 Month	6 Month	YTD	1 Year	3 Year	5 Year	Since Inception
PFI Mega Life Equity Fund (MPEF) *	1.22%	1.52%	4.00%	4.00%	10.68%	32.62%	2.34%	13.46%
Peer Group Index**	-0.32%	-1.06%	-1.92%	-1.92%	-2.64%	15.63%	-23.68%	-10.20%
Peer Group Index Alpha	1.54%	2.58%	5.91%	5.91%	13.32%	16.98%	26.02%	23.66%
Benchmark***	0.43%	-2.11%	-2.76%	-2.76%	-3.61%	35.81%	14.88%	49.97%
Benchmark Alpha	0.79%	3.63%	6.75%	6.75%	14.29%	-3.19%	-12.54%	-36.51%

Notes: \*. Old: Mega Prima Link Equity Fund; \*\*. Equity Fund Index (EFI); \*\*\*. Jakarta Composite Index (JCI).

#### Disclaimer:

This report is prepared by PT PFI Mega Life Insurance for informational purposes only and can not be used or used as a basis for offering or selling. This report is based on the circumstances that have occurred and has been carefully prepared by PT PFI Mega Life This report is prepared by PT PFI Mega Life Insurance for informational purposes only and can not be used or used as a basis for offering or selling. This report is based on the circumstances that have occurred and has been carefully prepared by PT PFI Mega Life Insurance even though PT PFI Mega Life Insurance does not guarantee the accuracy or completeness of the report. PT PFI Mega Life Insurance and its officers or employees shall not be liable for any direct or indirect losses arising from any use of this report. THE PAST PERFORMANCE DOES NOT REFLECT THE FUTURE PERFORMANCE. The prospective Investors must understand the risks of investing in Unit Link (Capital Market), therefore prospective Investors must read and understand the contents of Policy/Brochure before deciding to invest.

## PT PFI MEGA LIFE INSURANCE

+62 21 50812100, www.pfimegalife.co.id.





# EQUITY UNIT LINK

June 27, 2023

80% - 100%

2.85% p.a.

Money Market	0% - 20%				
Risk Profile					
MMU	FIUL*	BUL*	EUL*		
Conserva	Mode	rat	Aggressive		
Money Market Ur	Balanced	I Unit Link (BUL)			
Fixed Income Uni	it Link (FIUL)	Equity Un	nit Link (EUL)		
Unit Link Inform	ation				
Inception Date			November 16, 2015		
Investment Mana	ger		Schroders Indonesia		
Assets Under Ma	nagement		844,346,037,060		
Total Unit Issued			744,195,374		
Custodian Bank	CIMB Niaga				
NAV/Unit as of	Novembe	1,000.00			
NAV/Unit as of	June 27, 2	2023	1,134.58		
Valuation Period			Dally		
Currency			Rupiah		

Investment Policy

Management Fee Max.

Stocks

